This article was downloaded by: On: *26 January 2011* Access details: *Access Details: Free Access* Publisher *Taylor & Francis* Informa Ltd Registered in England and Wales Registered Number: 1072954 Registered office: Mortimer House, 37-41 Mortimer Street, London W1T 3JH, UK



### Liquid Crystals

Publication details, including instructions for authors and subscription information: http://www.informaworld.com/smpp/title~content=t713926090

# Supramolecular ferroelectric liquid crystals. Hydrogen-bonded complexes between benzoic acids and chiral stilbazoles

Hideyuki Kihara<sup>a</sup>; Takashi Kato<sup>a</sup>; Toshiyuki Uryu<sup>a</sup>; Seiji Ujiie<sup>b</sup>; Uday Kumar<sup>c</sup>; Jean M. J. Fréchet<sup>c</sup>; Duncan W. Bruce<sup>de</sup>; Daniel J. Price<sup>e</sup>

<sup>a</sup> Institute of Industrial Science, The University of Tokyo, Tokyo, Japan <sup>b</sup> Department of Material Science, Shimane University, Matsue, Japan <sup>c</sup> Department of Chemistry, Baker Laboratory, Cornell University, Ithaca, New York, U.S.A. <sup>d</sup> Department of Chemistry, University of Exeter, Exeter, England <sup>e</sup> Centre for Molecular Materials, University of Sheffield, England

**To cite this Article** Kihara, Hideyuki , Kato, Takashi , Uryu, Toshiyuki , Ujiie, Seiji , Kumar, Uday , Fréchet, Jean M. J. , Bruce, Duncan W. and Price, Daniel J.(1996) 'Supramolecular ferroelectric liquid crystals. Hydrogen-bonded complexes between benzoic acids and chiral stilbazoles', Liquid Crystals, 21: 1, 25 - 30

To link to this Article: DOI: 10.1080/02678299608033792

URL: http://dx.doi.org/10.1080/02678299608033792

## PLEASE SCROLL DOWN FOR ARTICLE

Full terms and conditions of use: http://www.informaworld.com/terms-and-conditions-of-access.pdf

This article may be used for research, teaching and private study purposes. Any substantial or systematic reproduction, re-distribution, re-selling, loan or sub-licensing, systematic supply or distribution in any form to anyone is expressly forbidden.

The publisher does not give any warranty express or implied or make any representation that the contents will be complete or accurate or up to date. The accuracy of any instructions, formulae and drug doese should be independently verified with primary sources. The publisher shall not be liable for any loss, actions, claims, proceedings, demand or costs or damages whatsoever or howsoever caused arising directly or indirectly in connection with or arising out of the use of this material.

## Supramolecular ferroelectric liquid crystals. Hydrogen-bonded complexes between benzoic acids and chiral stilbazoles

by HIDEYUKI KIHARA, TAKASHI KATO\*, TOSHIYUKI URYU, SEIJI UJIIE†, UDAY KUMAR‡, JEAN M. J. FRÉCHET‡, DUNCAN W. BRUCE§¶, and DANIEL J. PRICE¶

Institute of Industrial Science, The University of Tokyo, Minato-ku, Tokyo 106, Japan

<sup>†</sup>Department of Material Science, Shimane University, Matsue 690, Japan <sup>‡</sup>Department of Chemistry, Baker Laboratory, Cornell University, Ithaca,

New York 14853-1301, U.S.A.

SDepartment of Chemistry, University of Exeter, Stocker Road, Exeter EX4 4QD, England

¶Centre for Molecular Materials, Dainton Building, University of Sheffield,

S3 7HF, England

(Received 27 November 1995; accepted 8 February 1996)

Supramolecular ferroelectric liquid crystalline complexes have been obtained from 4-alkoxybenzoic acids and optically active *trans*-4-substituted-4'-stilbazoles. Chiral smectic C phases are induced by the formation of supramolecular mesogenic structure through the selective intermolecular hydrogen bond between the achiral benzoic acids and the chiral non-mesogenic stilbazoles.

#### 1. Introduction

A great effort has been focused on multicomponent systems based upon molecular recognition and selfassembly since this approach offers the way to design and develop a wide variety of materials with desired properties [1]. Hydrogen bonding is one of the principal intermolecular forces to enable the construction of such supramolecular structures. Recently, a number of supramolecular mesogenic materials have been obtained by molecular self-assembly through intermolecular hydrogen bonding [2-14].

The preparation of functional liquid crystalline materials capable of intermolecular hydrogen bonding is suited to the formation of H-bonded supramolecular complexes with ferroelectric properties [11, 12]. Ferroelectric liquid crystals have attracted much attention because of their potential for practical applications [15–17]. Supramolecular self-assembly of polysiloxanes having a side chain benzoic acid and a chiral stilbazole has resulted in the formation of side chain LC polymeric complexes that exhibit the smectic C\* phase, while each component exhibits no ferroelectric liquid crystalline phase [11]. Low molecular mass hydrogen-bonded ferroelectric LC complexes have also been obtained by We report here upon the liquid crystalline and ferroelectric properties of the H-bonded complexes obtained by molecular self-assembly of the 4-alkoxybenzoic acids (nOBA) (where n is the number of carbon atoms in the alkyl chain) and chiral stilbazoles Me\*Sz and MeO\*Sz. The liquid crystalline properties of the complexes obtained from the *trans*-4-alkylcyclohexane carboxylic acids (pCHCA) (where p is the number of carbon atoms in the alkyl chain) and Me\*Sz are also reported (see structures below).

#### 2. Experimental

#### 2.1. Synthesis of chiral stilbazoles

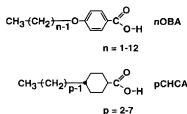
A mixture of *trans*-4-hydroxy-4'-stilbazole (2.55 g, 12.9 mmol), S-(+)-2-methylbutyl 4-toluenesulphonate (3.13 g, 12.9 mmol), (prepared from S-(-)-2-methylbutan-

\*Author for correspondence.

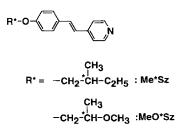
0267-8292/96 \$12.00 © 1996 Taylor & Francis Ltd.

molecular association of a chiral benzoic acid and achiral stilbazoles [12]. These hydrogen-bonded complexes show a stable ferroelectric behaviour in the presence of an electric field. It is noteworthy that ferroelectricity is induced by the molecular self-assembly through intermolecular hydrogen bonds. Hydrogen-bonded liquid crystals are unique because the core is not built by only covalent bonds, and the molecular dynamics might therefore be different from those of normal covalentlybonded liquid crystals.

**H-Bond Donor** 



**H-Bond Acceptor** 



Scheme 1.

1-ol, 4-toluenesulphonylchloride) and caesium carbonate (14.6 g, 14.2 mmol) in 40 ml of DMF was stirred at room temperature for 48 h. The crude product was purified by column chromatography (silica gel, eluent: chloroform/ methanol = 30/1) and recrystallized from acetone to yield S-(+)-trans-4-(2-methylbutoxy)-4'-stilbazole (Me\*Sz). Yield 1.48 g (43 per cent). <sup>1</sup>H NMR (CDCl<sub>3</sub>, 27°C, ppm)  $\delta$  8.54, (d, 2 aromatic H ortho to N, J = 5.9 Hz), 7.47 (d, 2 aromatic H meta to  $-OCH_2$ -, J = 8.6 Hz), 7.33 (d, 2 aromatic H meta to N, J = 5.9 Hz), 7.25 (d, 1 H, -CH =CH-, J = 16.3 Hz), 6.92 (d, 2 aromatic H ortho to  $-OCH_2-$ , J = 8.6 Hz), 6.86 (d, 1 H, -CH = CH-, J =16·3 Hz), 3·85–3·82, 3·77–3·73 (m, 2 H,  $-O-CH_{2}$ ), 1.89-1.83 (m, 1 H, -CH-), 1.61-1.54, 1.31-1.24 (m, 2 H,  $-CH_2-CH_3$ ), 1.03 (d, 3 H,  $CH_3-CH_3-GH_3$ , J=6.8 Hz), 0.98 (t, 3 H,  $CH_3$ - $CH_2$ , J = 7.5 Hz). The synthesis of S-(-)trans-4-(2-methoxypropoxy)-4'-stilbazole (MeO\*Sz) was reported in a previous paper [11].

#### 2.2. Preparation of the hydrogen-bonded complexes

Hydrogen-bonded complexes were prepared [2, 4] by evaporation from pyridine or THF solution containing the required amounts of the H-bonding donor and acceptor moieties, followed by drying *in vacuo* at 60°C.

#### 2.3. Characterization

<sup>1</sup>H NMR spectra were obtained using a Jeol GX 270 FT NMR. DSC measurements were conducted with a Mettler DSC 30 and a Perkin–Elmer DSC7. The initial heating scans were not used. An Olympus BH2 polarizing microscope equipped with a Mettler FP82HT hot stage, and a Zeiss Labpol microscope equipped with a Linkam TH600 hot stage and PR600 controller were

used for the visual observations. The spontaneous polarizations at various temperatures were measured from the hysteresis loop by the Sawyer-Tower method [18, 19].

#### 3. Results and discussion

The general structure of the hydrogen-bonded complexes prepared from benzoic acid (nOBA) and chiral stilbazoles (Me\*Sz and MeO\*Sz) is shown in figure 1. The liquid crystalline properties of 1:1 non-chiral hydrogen-bonded complexes obtained from 4-alkoxybenzoic acid and trans-4-alkoxy-4'-stilbazole have been reported previously [13, 14]. The induction of mesophases was expected for the chiral H-bonded mesogens. 4-Alkoxybenzoic acids with  $n \ge 4$  exhibit liquid crystallinity due to dimerization on heating. The chiral stilbazoles of Me\*Sz and MeO\*Sz are non-mesogenic and melt directly into the isotropic liquid at 98°C and 111°C. respectively. The H-bonded complexes were prepared from equimolar amounts of H-bonding donor and acceptor moieties. The thermal behaviour of a series of the H-bonded complexes of *n*OBA–Me\*Sz for n=1-12is shown in figure 2 and table 1. All of the complexes exhibit liquid crystalline phases. The hydrogen-bonded complex 1OBA-Me\*Sz shows an enantiotropic chiral nematic phase and a monotropic smectic A phase, whereas the individual 'pure' component compounds, 10BA and Me\*Sz, are not liquid crystalline. A chiral smectic C phase is induced for the complexes with  $n \ge 6$ . For example, complex 80BA-Me\*Sz shows a S<sup>\*</sup><sub>C</sub> phase between 92 and 100°C, a SA phase between 100 and 126°C, and a N\* phase up to 130°C. An odd-even effect is seen for the clearing points of the complexes, while this effect reverses at n=7 and 8. We have reported upon the ferroelectric liquid crystalline complexes based on S-(+)-4-(2-methylbutoxy) benzoic acid (Me\*BA) and trans-4-alkoxy-4'-stilbazoles (mOSz) [12] (see structure The Me\*BA-mOSz below). complexes and nOBA-Me\*Sz have the same H-bonded mesogenic core; however, the chiral group is introduced to the end group in the opposite position. The phase behaviour of

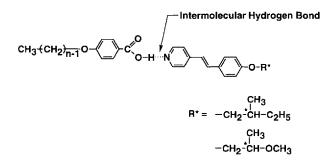


Figure 1. The general molecular structure of the hydrogenbonded liquid crystalline complexes based on chiral stilbazoles.

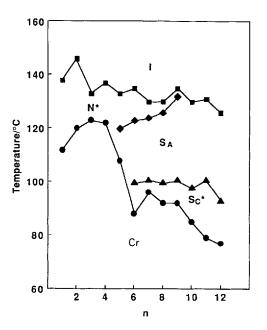
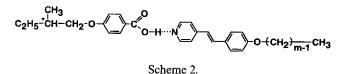


Figure 2. The plot of transition temperature against the number of carbon atoms (n) in the alkyl chain for the 1:1 hydrogen-bonded complex nOBA-Me\*Sz series.



Me\*BA-1OSz (Cr 114 N\* 137 I) is similar to that of 10BA-Me\*Sz. Isotropization temperatures increase as m increases for the Me\*BA-mOSz series, while they decrease with increasing n for the nOBA-Me\*Sz compounds. Therefore, as the length of the alkyl chains increases, the difference in the clearing points between the nOBA-Me\*Sz and Me\*BA-mOSz complexes becomes larger. For example, 8OBA-Me\*Sz clears at 130°C, while for Me\*BA-8OSz the clearing temperature is 147°C. A smectic A phase is observed for the Me\*BA-mOSz complexes with  $m \ge 2$ , while for nOBA-Me\*Sz n must be 5 or greater before a  $S_A$  phase is exhibited. In contrast, a smectic C\* phase is observed for the *n*OBA–Me\*Sz complexes with  $n \ge 6$ , and for the Me\*BA-mOSz complexes with  $m \ge 7$ . The complexes of Me\*BA-mOSz with  $m \ge 7$  show the chiral smectic C phase at a temperature of over 100°C, while the

Table 1. Transition temperatures (°C) and enthalpies  $(kJ \text{ mol}^{-1})$  (in parentheses) of the hydrogen-bonded complexes prepared from the 4-alkoxybenzoic acids (nOBA) and S - (+)-trans-4-(2-methylbutoxy)-4'-stilbazole (Me\*Sz).

1:1 H-bonded complex	Phase transition behaviour								
10BA–Me*Sz	Cr	112 (28·8)	N*	138 (1·2)	I				
2OBA-Me*Sz	Cr	(29.3)	N*	146 (1·9)	I				
3OBAMe*Sz	Cr	123 (56·3)	N*	133 (2·1)	Ι				
4OBA-Me*Sz	Cr	122 (28·6)	N*	137 (1·6)	Ι				
5OBA–Me*Sz	Cr	108 (22·4)	$S_A$	120 (0·2)	N*	133 (1·8)	Ι		
6OBA–Me*Sz	Cr	88 (22·4)	$S_{C}^{*}$	100´ (—)ª	$S_A$	123 (1·4)	N*	135 (4·0)	I
7OBA-Me*Sz	Cr	96 (29·4)	Sč	101 (—) <sup>a</sup>	S <sub>A</sub>	124 (1·6)	N*	130 (3·7)	Ι
8OBA–Me*Sz	Cr	92 (31·1)	S <sub>C</sub> *	100 (—) <sup>a</sup>	$S_A$	126 (3·7)	N*	130 (4·4)	Ι
9OBA–Me*Sz	Cr	92 (38·4)	$S_{\rm C}^*$	101 (—) <sup>a</sup>	SA	132 () <sup>ь</sup>	N*	135 (5·3)	Ι
10OBA-Me*Sz	Cr	85 (34·5)	Sč	98 () <sup>a</sup>	S <sub>A</sub>	130 (7·0)	Ι		
11OBA-Me*Sz	Cr	79 (30·0)	Sč	101 (—) <sup>a</sup>	S <sub>A</sub>	131 (6·7)	Ι		
12OBA-Me*Sz	Cr	77 (40·7)	S <sub>C</sub> *	93 (—) <sup>a</sup>	S <sub>A</sub>	126 (9·9)	I		

Cr: crystal; S: smectic; N\*: chiral nematic; I: isotropic.

<sup>a</sup> The peak could not be detected.

<sup>b</sup> The  $S_A$ -N\* transition is overlapped with the isotropization peak.

complexes *n*OBA–Me\*Sz with  $n \ge 6$  exhibit the S<sup>\*</sup><sub>C</sub> phase between about 80 and 100°C. More ordered smectic phases, observed for the Me\*BA–*m*OSz complexes, are not seen for the *n*OBA–Me\*Sz series.

S-(-)-trans-4-(2-Methoxypropoxy)-4'-stilbazole (MeO \*Sz) has been used as a chiral H-bonding acceptor component for ferroelectric low molecular mass complexes. In this structure, the CH<sub>2</sub> group of the *n*OBA-Me\*Sz complex is replaced by an oxygen atom. Figure 3 and table 2 give the thermal properties of a series of the H-bonded complexes of *n*OBA-MeO\*Sz for n=6-8 and 10-12. A smectic C\* phase is induced

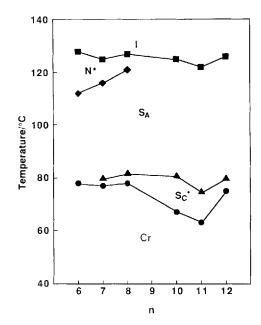


Figure 3. The plot of transition temperature against the number of carbon atoms (*n*) in the alkyl chain for the 1:1 hydrogen-bonded complex *n*OBA-MeO\*Sz series.

for the complexes with  $n \ge 7$ . Furthermore, the phase transition sequences (I–N\*–S<sub>A</sub>–S<sup>\*</sup><sub>C</sub> or I–S<sub>A</sub>–S<sup>\*</sup><sub>C</sub>) for the two series (*n*OBA–Me\*Sz and *n*OBA–MeO\*Sz) are identical when  $n \ge 7$ . The isotropization temperatures of the *n*OBA–MeO\*Sz series are lower than those of the *n*OBA–Me\*Sz series. An optical photomicrograph of the smectic C\* phase of the complex 12OBA–MeO\*Sz taken at 72°C on cooling is shown in figure 4. The periodic lines associated with the helical pitch of the chiral smectic C phase are observed. The ferroelectric side chain H-bonded polymer obtained by the formation of intermolecular hydrogen bonds between H-bonding polysiloxanes and MeO\*Sz [11] exhibits the S<sup>\*</sup><sub>C</sub> phase at over 100°C.

Hydrogen-bonded complexes containing an alicyclic component have been obtained from mixing *trans*-4-alkylcyclohexane carboxylic acid (*p*CHCA) (*p* is the




Figure 4. Photomicrograph of the chiral smectic C phase of the H-bonded complex 12OBA-MeO\*Sz taken at 72°C on cooling.

Table 2. Transition temperatures (°C) and enthalpies (kJ mol<sup>-1</sup>) (in parentheses) of the hydrogen-bonded complexes prepared from the 4-alkoxybenzoic acids (nOBA) and S-(-)-trans-4-(2-methoxypropyloxy)-4'-stilbazole (MeO\*Sz).

1:1 H-bonded complex	Phase transition behaviour								
6OBA-MeO*Sz	Cr	78 (19·4)	S <sub>A</sub>	112 (0·5)	N*	128 (2.7)	I		
7OBA-MeO*Sz	Cr	77 (18·7)	$\mathbf{S}_{\mathrm{C}}^{*}$	80 () <sup>a</sup>	$S_A$	116 (2.4)	N*	125 (3·6)	Ι
80BA-MeO*Sz	Cr	78 (20·1)	$S_{c}^{*}$	82́ (—-) <sup>a</sup>	$S_A$	121 (2·6)	N*	127 (4·1)	I
10OBA-McO*Sz	Cr	67 (17·9)	$S_{C}^{*}$	`81́ (−-) <sup>a</sup>	$S_A$	125 (6·1)	1	· ,	
110BA-MeO*Sz	Cr	63 (17·1)	$S_{C}^{*}$	`75́ (—-)ª	$S_A$	122 (8·1)	Ι		
12OBA-MeO*Sz	Cr	75 (39·5)	$S_{c}^{*}$	`80́ (—)ª	$S_A$	126 (8·2)	Ι		

Cr: crystal; S: smeetic; N\*: chiral nematic; I: isotropic.

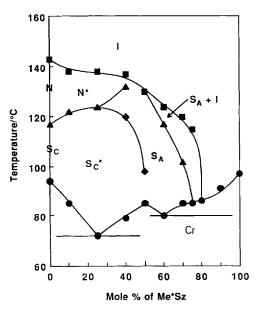
<sup>a</sup> The peak could not be detected.

number of carbon atoms in the alkyl chain) and Me\*Sz. The thermal properties of a series of the H-bonded complexes pCHCA-Me\*Sz are given in table 3. Only the smectic A phase is observed for this series.

It should be noted that the mesogen units consist of different and independent components held together through (non-covalent) H-bonding. Therefore, the mixture of the two components can be prepared using nonstoichiometric compositions. This concept has been used effectively to control the specific properties of the H-bonded LC systems [2, 4]. Figure 5 shows the binary phase diagram for 10OBA and Me\*Sz on heating. Chiral nematic and smectic C\* phases are induced on mixing. A smectic C\* phase is observed up to 50 mol% of Me\*Sz. Between 60 and 80 mol% of Me\*Sz, only the smectic A phase is observed. The temperature range of

Table 3. Transition temperatures (°C) and enthalpies  $(kJ \text{ mol}^{-1})$  (in parentheses) of the hydrogen-bonded complexes prepared from the *trans*-4-alkylcyclohexane carboxylic acids (*p*CHCA) and *S*-(+)-*trans*-4-(2-methylbutoxy)-4'-stilbazole (Me\*Sz).

1:1 H-bonded complex	Phase transition behaviour						
2CHCA–Me*Sz	Cr	87 (52)	S <sub>A</sub>	97 (14)	I		
3CHCA-Me*Sz	Cr	96 (40)	$\mathbf{S}_{\mathbf{A}}$	105 (8·5)	Ι		
5CHCA-Me*Sz	Cr	97 (39)	$S_A$	110 (14)	I		
7CHCA–Me*Sz	Cr	93 (55)	S <sub>A</sub>	110 (20)	Ι		



Cr: crystal; S: smectic; I: isotropic.

Figure 5. The binary phase diagram of 10OBA and Me\*Sz.

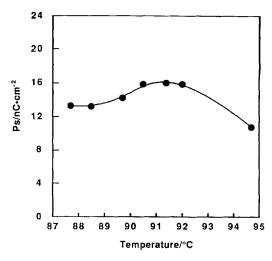


Figure 6. A plot of the temperature dependence of the spontaneous polarization for the H-bonded complex 80BA-Me\*Sz.

the smectic C\* phase is at a maximum at a concentration of 25 mol % of Me\*Sz. This mixture exhibits a smectic C\* phase between 72 to  $124^{\circ}$ C, and a subsequent chiral nematic phase up to  $138^{\circ}$ C.

The ferroelectric properties of the complex 8OBA-Me\*Sz were measured by the Sawyer-Tower method [18, 19]. The hysteresis loop was obtained in the smectic C\* phase. It is interesting to note that a stable ferroelectricity has been induced for a supramolecular mesogenic structure built by non-covalent interactions. Figure 6 shows the values of the spontaneous polarizations for the complex 8OBA-Me\*Sz as a function of temperature. The maximum value of  $16 \, nC \, cm^{-2}$ was obtained at 91.4°C. Complex Me\*BA-8OSz has a  $P_{\rm s}$  value of 33 nC cm<sup>-2</sup> [12]. These values are somewhat larger than those of conventional liquid crystals having a 2-methylbutoxy group as the chiral centre synthesized by only covalent bonds [15]. The structure of the complex consisting of 'soft' bonds between interacting molecular species may affect such ferroelectric properties.

#### References

- [1] LEHN, J.-M., 1990, Angew. Chem., Int. Ed. Engl., 29, 1304.
- [2] KATO, T., and Fréchet, J. M. J., 1995, Macromol. Symp., 98, 311.
- [3] PALEOS, C. M., and TSIOURVAS, D., 1995, Angew. Chem., Int. Ed. Engl., 34, 1696.
- [4] (a) KATO, T., and FRÉCHET, J. M. J., 1989, J. Am. chem. Soc., 111, 8533; (b) KATO, T., FUJISHIMA, A., and FRÉCHET, J. M. J., 1990, Chem. Lett., 919; (c) KATO, T., FRÉCHET, J. M. J., WILSON, P. G., SAITO, T., URYU, T., FUJISHIMA, A., JIN, C., and KANEUCHI, F., 1993, Chem. Mater., 5, 1094; (d) KATO, T., KIHARA, H., KUMAR, U., URYU, T., and FRÉCHET, J. M. J., 1994, Angew. Chem., Int. Ed. Engl., 33, 1644; (e) KATO, T., FUKUMASA, M., and FRÉCHET, J. M. J., 1995, Chem. Mater., 7, 368.
- [5] (a) KATO, T., NAKANO, M., MOTEKI, T., and URYU, T.,

1995, Macromolecules, **28**, 8875; (b) KATO, T., KUBOTA, Y., NAKANO, M., and URYU, T., 1995, Chem. Lett. 1127.

- [6] (a) LEHN, J.-M., 1993, Makromol. Chem., Macromol. Symp., 69, 1; (b) FOUQUEY, C., LEHN, J.-M., and LEVELUT, A.-M., 1990, Adv. Mater., 2, 254.
- [7] (a) BRUCE, D. W., and PRICE, D. J., 1994, Adv. Mater.
  Opt. Electron., 4, 273; (b) WILLIS, K., PRICE, D. J.,
  ADAMS, H., UNGER, G., and BRUCE, D. W., 1995, J. mater.
  Chem., 5, 2195.
- [8] SATO, A., KATO, T., and URYU, T., 1996, J. Polym. Sci., Part A: Polym. Chem., 34, 503.
- [9] MALIK, S., DHAL, P. K., and MASHELKAR, R. A., 1995, Macromolecules, 28, 2159.
- [10] XU, B., and SWAGER, T. M., 1995, J. Am. chem. Soc., 117, 5011.
- [11] KUMAR, U., FRÉCHET, J. M. J., KATO, T., UJHE, S., and IIMURA, K., 1992, Angew. Chem., Int. Ed. Engl., 31, 1531.
- [12] KATO, T., KIHARA, H., URYU, T., UJIIE, S., IIMURA, K.,

FRÉCHET, J. M. J., and KUMAR, U., 1993, Ferroelectrics, 148, 161.

- [13] KATO, T., KIHARA, H., URYU, T., FUJISHIMA, A., and FRÉCHET, J. M. J., 1992, Macromolecules, 25, 6836.
- [14] KATO, T., URYU, T., KANEUCHI, F., JIN, C., and FRÉCHET, J. M. J., 1993, *Liq. Cryst.*, 14, 1311.
- [15] GOODBY, J. W., BLINC, R., CLARK, N. A., LAGERWALL, S. T., OSIPOV, M. A., PINKIN, S. A., SAKURAI, T., YOSHINO, K., and ZEKS, B., 1991, Ferroelectric Liquid Crystals, Principals, Properties and Applications (Philadelphia: Gordon and Breach).
- [16] CLARK, N. A., and LAGERWALL, S. T., 1980, Appl. Phys. Lett., 36, 899.
- [17] FUKUDA, A., and TAKEZOE, H., 1990, Structures and Properties of Ferroelectric Liquid Crystals (Tokyo: Corona).
- [18] YOSHINO, K., UEMOTO, T., and INUISHI, Y., 1977, Jpn. J. appl. Phys., 16, L571.
- [19] UIIE, S., and IIMURA, K., 1991, Polym. J., 23, 1483.